

Flow regulator 3 way, combination type pressure compensated

VRFC3C 0M.42.03 - X - Y

RE 18309-50Edition: 03.2016
Replaces: 04.2010



Description

A constant priority flow, regardless of system pressures, is established from E to P, while a minimum pressure differential of appr. 5 bar (70 psi) exists between the two ports. While the regulated priority flow from P is used in the priority circuit, the flow supplied to E in excess of priority is by-passed to B port and can be sent to power other actuators. Priority flow can be varied from closed to the nominal maximum rating of the valve. Reverse flow from P to E is limited by the selected opening of the restrictor and is not pressure compensated. Reverse flow from B is not permitted.

Technical data

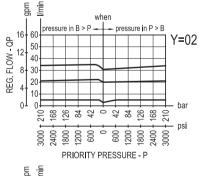
Operating pressure	up to 210 bar (3000 psi)		
QE= max. inlet flow "E" port (see	E= max. inlet flow "E" port (see "Dimensions")		
QP= max. priority flow "P" port (see "Dimensions"			
Flow range adjustment	0 - 3 turns		
Weight	see "Dimensions"		
Manifold material	Aluminium		

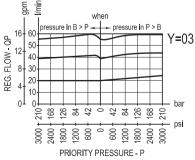
Note: aluminium bodies are often strong enough for operating pressures exceeding 210 bar (3000 psi), depending from the fatigue life expected in the specific application. If in doubt, consult our Service Network.

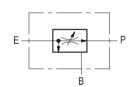
Fluid	Mineral oil (HL, HLP) according DIN 51524
Fluid temperature range	-30 °C to 100 (-22 to 212 °F)
Viscosity range	5 to 800 mm ² /s (cSt)
Recommended degree of fluid contamination	Class 19/17/14 according to ISO 4406
Other technical data	see data sheet 18350-50

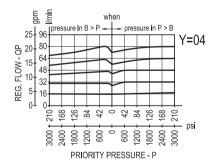
Note: for applications outside these parameters, please consult us.

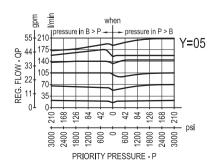
Characteristic curve

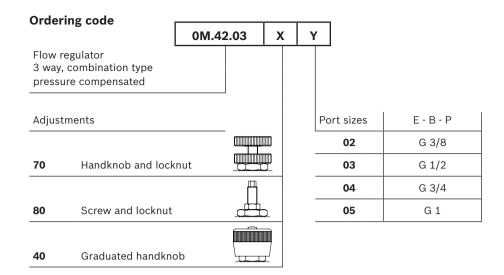










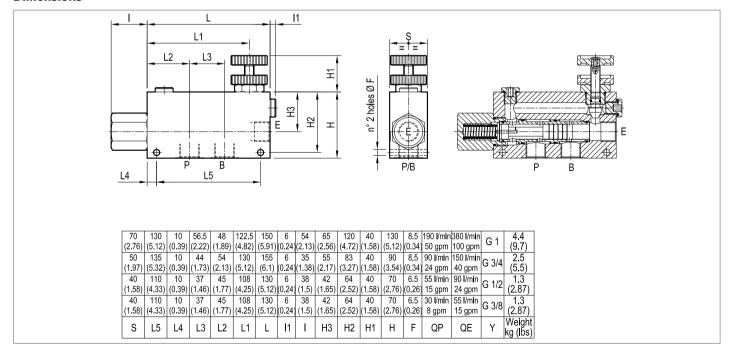


Preferred types

Туре	Material number
0M4203700200000	R930004324
0M4203700300000	R930004325
0M4203700400000	R930004328
0M4203700500000	R930004329
0M4203800200000	R930004332
0M4203800300000	R930004333

Туре	Material number
0M4203800400000	R930004334
0M4203800500000	R930004336
0M4203400200000	R930004317
0M4203400300000	R930004318
0M4203400400000	R930004319
0M4203400500000	R930004320

Dimensions



Bosch Rexroth Oil Control S.p.A.

Via Leonardo da Vinci 5

P.O. Box no. 5

41015 Nonantola - Modena, Italy

Tel. +39 059 887 611 Fax +39 059 547 848

compact-hydraulics-pib@boschrexroth.com www.boschrexroth.com/compacthydraulics

© This document, as well as the data, specifications and other information set forth in it, are the exclusive property of Bosch Rexroth Oil Control S.p.a.. It may not be reproduced or given to third parties without its consent. The data specified above only serve to describe the product. No statements concerning a certain condition or suitability for a certain application can be derived from our information. The information given does not release the user from the obligation of own judgment and verification. It must be remembered that our products are subject to a natural process of wear and aging. Subject to change.